

MDPI

Article

Minimum Entropy Production Effect on a Quantum Scale

Ferenc Márkus 1,*,† and Katalin Gambár 2,3,†

- Department of Physics, Budapest University of Technology and Economics, Budafoki út 8, H-1111 Budapest, Hungary
- Institute of Microelectronics and Technology, Kálmán Kandó Faculty of Electrical Engineering, Óbuda University, Tavaszmező u. 17, H-1084 Budapest, Hungary; gambar.katalin@uni-obuda.hu
- Department of Natural Sciences, National University of Public Service, Ludovika tér 2, H-1083 Budapest, Hungary
- * Correspondence: markus@phy.bme.hu
- † These authors contributed equally to this work.

Abstract: The discovery of quantized electric conductance by the group of van Wees in 1988 was a major breakthrough in physics. A decade later, the group of Schwab has proven the existence of quantized thermal conductance. Advancing from these and many other aspects of the quantized conductances in other phenomena of nature, the concept of quantized entropy current can be established and it eases the description of a transferred quantized energy package. This might yield a universal transport behavior of the microscopic world. During the transfer of a single energy quantum, $h\nu$, between two neighboring domains, the minimum entropy increment is calculated. It is pointed out that the possible existence of the minimal entropy transfer can be formulated. Moreover, as a new result, it is proved that this minimal entropy transfer principle is equivalent to the Lagrangian description of thermodynamics.

Keywords: Landauer's principle; quantized electric and thermal conductances; quantized entropy current; least action principle; minimal entropy transfer



Citation: Márkus, F.; Gambár, K. Minimum Entropy Production Effect on a Quantum Scale. *Entropy* **2021**, 23, 1350. https://doi.org/10.3390/ e23101350

Academic Editor: Ronnie Kosloff

Received: 4 August 2021 Accepted: 14 October 2021 Published: 15 October 2021

Publisher's Note: MDPI stays neutral with regard to jurisdictional claims in published maps and institutional affiliations.



Copyright: © 2021 by the authors. Licensee MDPI, Basel, Switzerland. This article is an open access article distributed under the terms and conditions of the Creative Commons Attribution (CC BY) license (https://creativecommons.org/licenses/by/4.0/).

1. Introduction

Many concurrent research areas are relying on quantized conductances, such as electric [1], thermal [2–4], integer [5], fractional [6,7], and spin quantum Hall effect [8]. A large number of papers focus on half-integer quantum Hall effect in topological insulators [9], and in the quantized light–matter interaction on the edge state of a quantum spin Hall insulator [8]. Furthermore, the electron transport through individual molecules as a candidate for future nanoelectronic circuits also exhibits similar interesting properties [10–12].

The transport phenomena have a quantum origin on the microscopic level and, it seems, the relevant conductances reflect their quantized behavior. Based on this approach and following the idea of quantized electric and thermal conductances, we introduce the quantized entropy conductance. This step enables us to incorporate the thermodynamic concepts into quantum processes. We show that the entropy change during the transfer of an energy package of $h\nu$ can be expressed. The description allows us to formulate a mathematical equation that expresses the minimal entropy production principle for the microscopic world. These results may be useful to acquire the maximal physical limits of reversibility of coherent quantum systems, e.g., in quantum dots and quantum computers, relying on these.

The discussed theory incorporates various fields of physics. To aid the reader, we provide a brief summary of the phenomena used. Afterwards, a coherent frame arises in which the main aims and the applicable methods are discussed.

Entropy 2021, 23, 1350 2 of 12

2. Historical Considerations

2.1. The Quantized Electric Conductance

First, a short introduction to quantized electric conductance is given below. Landauer [13–15] theoretically predicted the existence and the amount of the quantized electric conductance which can be expressed as

$$G = \frac{2e^2}{h} = 7.75 \cdot 10^{-5} \,\mathrm{S},\tag{1}$$

where e is the elementary charge and h is the Planck constant. The factor of 2 appears due to the two spin states of the electron. In general

$$G = R^{-1} = \sigma A / L, \tag{2}$$

where R is the ohmic resistance, σ is the specific electric conductivity, A is the cross-section and L is the length of the conductor. The experimental proof for the theoretical prediction was elaborated by van Wees et al. [1]. Theoretically, the quantized conductance may appear in a nanowire with a width, w, comparable to the length of Fermi wavelength λ_F , and the length, L, which is less than the mean free path of electrons. The quantized electric conductance was measured in a 2D electron gas realized within an AlGaAs–GaAs boundary layer. The gate voltage dependence of the electric conductance is shown in Figure 1 (or in Figure 2 of ref. [1]).

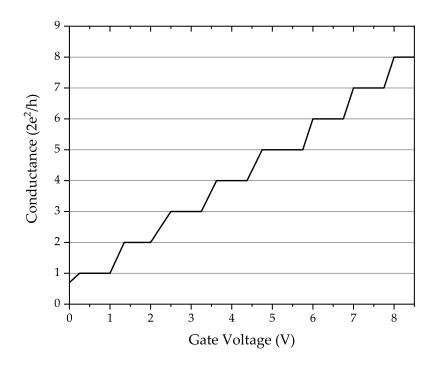


Figure 1. The electric conductance showed as a function of the gate voltage. The channel width, w, can be modulated by the gate voltage. The quantized behavior can be read out directly from the figure. The quantum of electric conductance is $2e^2/h$ based on theoretical predictions. Inspired by the work of van Wees et al. [1].

The channel width, w, can be modulated by the gate voltage. The quantized behavior can be read out directly from the figure. The quantum of electric conductance is $2e^2/h$ in agreement with the theoretical predictions.

Entropy 2021, 23, 1350 3 of 12

The confined electrons, present in a long, straight 2D quantum wire can be described by the following wave function:

$$\Psi_{k,j}(x,y) \sim \sin(ikx)\sin\left(\frac{j\pi}{w}y\right),$$
 (3)

where k is the wavenumber, j is an integer quantum number (depicted in Figure 2).

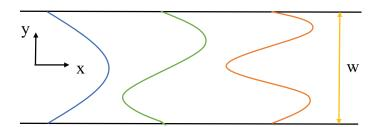


Figure 2. The propagating plane wave in the direction *x* and the cross-modes in the direction *y* in the 2D waveguide.

The first factor pertains to the propagating plane wave in the direction x, while the second factor describes the cross-modes in the direction y. The corresponding energy to the wave function $\Psi_{k,j}(x,y)$ expresses a continuum spectrum arising from the x-axis solution, while it contains quantized levels, due to the finite width, w, in the y-direction [16]:

$$\varepsilon(k,j) = \frac{\hbar^2 k^2}{2m} + \frac{\hbar^2 \pi^2}{2m w^2} j^2.$$
 (4)

The number of quantized states $\varepsilon(k,j)$ below the Fermi surface is $N \sim 2w/\lambda_{\rm F}$. Moreover, if the thermal energy can be neglected compared to the chemical potential difference $\Delta \mu \gg k_{\rm B}T$ between the contacts, the electric current of the jth channel can be expressed as

$$I_{j} = ev_{j} \left(\frac{\mathrm{d}n}{\mathrm{d}E}\right)_{j} \Delta \mu = e^{2}v_{j} \left(\frac{\mathrm{d}n}{\mathrm{d}E}\right)_{j} V, \tag{5}$$

where v_j is the propagation velocity along the direction y, dn/dE_j is the density of states at the Fermi level for the jth state, and V is the voltage difference $V = \Delta \mu/e$. The number of states between k and k + dk in one dimension for unit length is

$$\frac{\mathrm{d}n}{\mathrm{d}k} = \frac{1}{2\pi},\tag{6}$$

by which the density of states can be obtained as

$$\left(\frac{\mathrm{d}n}{\mathrm{d}E}\right)_{j} = \left(\frac{\mathrm{d}n}{\mathrm{d}k}\frac{\mathrm{d}k}{\mathrm{d}E}\right)_{j} = \frac{2}{hv_{j}},\tag{7}$$

where the factor of 2 arises from the spin degeneracy. The total current

$$I = \sum_{j=1}^{N} I_j = \frac{2e^2}{h} NV$$
 (8)

can be expressed, where N is the number of channels. The quantized electric conductance can be read out from the formula.

2.2. The Quantized Thermal Conductance

Based on thermodynamic and information theory assumptions, Pendry—analogously to the Landauer's formula—intuitively predicted the expression of the maximal rate of

Entropy 2021, 23, 1350 4 of 12

cooling (transferable energy, *Q*, per unit time giving the quantum limits for information flow) for one channel [17] as

 $\frac{\mathrm{d}Q}{\mathrm{d}t} \le \frac{\pi k_{\mathrm{B}}^2 T^2}{3\hbar},\tag{9}$

where $k_{\rm B}$ is the Boltzmann constant, \hbar is the reduced Planck constant, and T is the temperature. Dividing by T, the maximal entropy current $({\rm d}S/{\rm d}t)$ in one channel can be obtained as

$$\frac{\mathrm{d}S}{\mathrm{d}t} \le \frac{\pi k_{\mathrm{B}}^2 T}{3\hbar}.\tag{10}$$

Later, Rego and Kirczenow [18] deduced the thermal conductance of a quantum wire using more sophisticated calculations. Their result is

$$\Lambda = \frac{\pi^2 k_{\rm B}^2 T}{3h}.\tag{11}$$

Here, the Λ notation is introduced for the quantum of thermal conductance. Comparing Equations (10) and (11) a factor 2 difference appears. Furthermore, according to Equation (6) the maximal entropy change and the quantized thermal conductance are related to each other. The origin of quantized thermal conductivity is explored by many theoretical groups from various viewpoints [19–23].

Another consideration based on the Drude–Lorentz theory also hints at the existence of quantized thermal conductance. In the model, the relation between the λ thermal conductivity and σ electric conductivity can be expressed as

$$\lambda = \frac{\pi^2}{3} \left(\frac{k_{\rm B}}{e}\right)^2 T \sigma,\tag{12}$$

where σ is the specific electric conductivity [24]. However, in semiconductors the phonons are responsible for heat conduction, thus the expression of $G = e^2/h$ holds. Using the form for the electric conductivity described in Equation (2), the following expression for the thermal conductivity can be derived:

$$\lambda = \frac{\pi^2 k_{\rm B}^2 T}{3h} \frac{L}{A}.\tag{13}$$

This might look only a formal analogy, since the quantized thermal measurements were elaborated in semiconductors, while the Drude–Lorentz model is formulated to describe conducting electrons. However, as it is experimentally verified, the thermal conductance also displays the quantized behavior, despite the different carriers. Thus, similarly to the quantized electric conductance, the quantized thermal conductance of

$$\Lambda = \lambda \frac{A}{L} = \frac{\pi^2 k_{\rm B}^2 T}{3h} = 9.46 \cdot 10^{-13} \, T \left[\frac{W}{K} \right] \tag{14}$$

can be obtained. Here, the temperature dependence of the conductance destroys the feeling that conductance should depend only on universal quantities. The question arises as to whether we could not find a similarly suitable thermodynamic conductance that now depends only on universal quantities. After all, from thermodynamic considerations, this may suggest that the thermal conductance might have a close relationship with the quantized behavior of the entropy current. If this is the case, we would expect the previously mentioned requirement of universality.

The quantized thermal conductance was first measured in a Si_3N_4 waveguide (Figure 3 or see a photo in Figure 1c of ref. [2]) by Schwab et al.

Entropy 2021, 23, 1350 5 of 12



Figure 3. Experimental realization of a Si₃N₄ thermal waveguide [2]. Physical dimensions: length: $L \sim 1 \mu \text{m}$; width: w = 200 nm; layer thickness: d = 60 nm.

The obtained result for the thermal conductivity in the temperature range of 60 mK to 6 K is shown in their article. Both the experimental setup and the measurement technique are fascinatingly sophisticated, as depicted in Figure 1a–c in ref. [2].

The quantum of thermal conductance based on theoretical considerations is

$$g_0 = \frac{\pi^2 k_{\rm B}^2 T}{3h}. (15)$$

Taking into account that in the measurement, four waveguides are present and each is expected to carry just four populated modes below the critical temperature of

$$T < T_c = \frac{\pi \hbar v}{k_{\rm B} w} = 0.8 \text{ K},$$
 (16)

the thermal conductance of the arrangement should approach a limiting value of $16g_0$. In the experiment, the width of the channel was 200 nm, while v = 6000 m/s is the speed of sound in the material. The measurement data, normalized by $16g_0$ [2–4] is presented in Figure 4 (or in Figure 3 of ref. [2]).

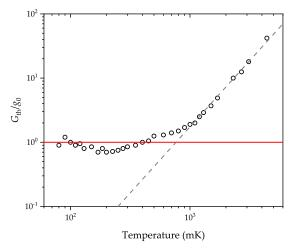


Figure 4. The quantized behavior of thermal conductance [2–4]. The appeared plateau can be well recognized in the temperature range 60–700 mK.

Please note that below 700 mK, data points significantly deviate from the linear fashion and converge to the value of $16g_0$. The appeared plateau can be well recognized in the temperature range 60–700 mK. The constant thermal conductivity of $16g_0$ in the temperature range of 60–700 mK proves the quantized behavior of the thermal conductance.

2.3. Lagrangian Description of Heat Conduction

The quantum limit for information flow raised by Pendry is presumably related to an extreme-value problem. If so, it is probable that it is inherited from its thermodynamic background. To investigate, it is worth reviewing the extremum principle formulated for thermodynamics and the generating potential φ introduced into the principle. The significance of these will be highlighted below.

Entropy 2021, 23, 1350 6 of 12

The theory is based on the least action principle

$$S_{\text{action}} = \int_{t_1}^{t_2} L \, dt = \text{extremum}, \tag{17}$$

where L is the Lagrange function of the problem. To proceed, the principle has to be applied for the Fourier equation for heat conduction, which is a constant coefficient linear parabolic differential equation for temperature T

$$\varrho c_v \frac{\partial T}{\partial t} - \lambda \nabla^2 T = 0, \tag{18}$$

and which equation cannot be derived directly from the Hamiltonian principle for temperature T. Here, λ is the thermal conductivity, introduced earlier, c_v is the specific heat, and ϱ denotes the mass density. Assume that a potential space, φ , exists, which produces a measurable local equilibrium (classical) temperature field as follows:

$$T(x, y, z, t) - T_0 = -\frac{\partial \varphi}{\partial t} - \frac{\lambda}{\varrho c_v} \nabla^2 \varphi = -\frac{\partial \varphi}{\partial t} - D \nabla^2 \varphi, \tag{19}$$

where T_0 is a reference temperature. The presence of this reference temperature grants that the potential φ has at least one well-defined zero value and does not increase beyond all limits, e.g., limited from above. To simplify notation, it is worth introducing thermal diffusivity as

$$D = \frac{\lambda}{\varrho c_v}. (20)$$

Substituting the expression from Equation (19) into the equation of heat conduction in Equation (18), the equation of motion of the problem can be obtained by the potential function of φ as

$$0 = -\frac{\partial^2 \varphi}{\partial t^2} + D^2 \nabla^2 (\nabla^2 \varphi). \tag{21}$$

The equation of motion (field equation) described in Equation (21) is the Euler–Lagrange equation of the heat conduction problem. The equation contains only self-adjoint operators and thus it can be deduced from the following Lagrangian [25–27]

$$L = \frac{1}{2} \left(\frac{\partial \varphi}{\partial t} \right)^2 + \frac{1}{2} D^2 (\nabla^2 \varphi)^2. \tag{22}$$

The presented method is also a good example of how Hamilton's principle can be applied to dissipative processes [28].

The Lagrangian theory can be quantized and the arising energy packets can be assigned to the thermal propagation [29]. Performing the energy transfer calculations by the first energy level for a silicon film with a width of 100 nm and a cross-section of 10^{-6} m² at the temperature of T=80 mK, the obtained energy is $\varepsilon_1=7.0\times10^{-14}$ J = 4.4×10^5 eV [30]. This energy value agrees well with the value of the transferred energy per unit time per unit temperature $\varepsilon=7.6\times10^{-14}$ J = 4.7×10^5 eV calculated from the previously mentioned experimental results for silicon nitride in Schwab et al. [2–4]. These results prove the material independence of quantized thermal conductance.

Entropy **2021**, 23, 1350 7 of 12

3. The Quantized Behavior of the Conductance of Entropy Current and the Entropy Production

The change of an extensive physical quantity in a volume depends on the in- or outgoing flow via the total surface of the considered volume and the production or loss of the quantity within the volume. If the extensive quantity is the entropy, *S*, then the balance equation reads as

$$\frac{\mathrm{d}S}{\mathrm{d}t} = -I_S + \Sigma,\tag{23}$$

where I_S is the entropy current and Σ is the entropy production.

Upon thermal propagation, the relation between the entropy current density J_s ($J_s = I_s/A$) and the heat current density can be expressed as usual. Applying Fourier's law yields

$$J_q = -\lambda \nabla T. \tag{24}$$

With the use of Equation (24), the formulation of the entropy current density, J_s , in the presence of heat transfer can be made:

$$J_s = \frac{J_q}{T} = -\frac{\lambda \nabla T}{T} = -\frac{\lambda}{T} \nabla T. \tag{25}$$

At this point, we take the form of the quantized thermal conductivity given by Equation (14). Similarly to Λ ,

$$\Lambda_s = \frac{\Lambda}{T} = \frac{\pi^2 k_{\rm B}^2}{3h} = 9.46 \cdot 10^{-13} \frac{\rm J/K}{\rm K \, s} \tag{26}$$

can be introduced as the quantized entropy conductance. This denotes the entropy flow per unit time and unit temperature. For a given temperature difference of dT, the entropy current is

$$I_S = -\Lambda_s dT. (27)$$

Recalling the relation from Equation (19)—and neglecting the $D\nabla^2 T$ term—yields

$$dT = T - T_0 \sim -\frac{\partial \varphi}{\partial t}.$$
 (28)

In the present form, the expression is integrable, by which the transferred entropy $S_{\rm tr}$ can be expressed by the potential φ as

$$S_{\rm tr} = \Lambda_s(\varphi - \varphi_0) = \frac{\pi^2 k_{\rm B}^2}{3h} (\varphi - \varphi_0).$$
 (29)

At this point, it is noted that the potential difference drives the system to equilibrium, and it leads to entropy change. This gives us a deeper meaning that the coefficient Λ_s is the quantum of entropy conductance.

On the other hand, if d*T* is related to the transmission of an energy packet, then using the relation of $\varepsilon = k_{\rm B} {\rm d}T$ yields that the entropy current can be formulated as

$$I_S = \frac{\Lambda_s}{k_B} \varepsilon = \frac{\pi^2 k_B}{3h} \varepsilon. \tag{30}$$

If the energy package is a single quantum with the energy of $\varepsilon = h\nu$ (e.g., a phonon or a photon) then the entropy current carried by it is

$$I_{S} = \frac{\pi^2 k_{\rm B}}{3} \nu,\tag{31}$$

where ν is the characteristic frequency of the particle or elementary excitation.

Entropy 2021, 23, 1350 8 of 12

To proceed, it is required to formulate the entropy production density upon thermal transfer [31–33]:

 $\sigma_{\rm ep} = J_q \nabla \frac{1}{T} = \lambda \left(\frac{\nabla T}{T}\right)^2.$ (32)

This can be readily reformulated in quantized form using Equations (25) and (13). The obtained result is

 $\sigma_{\rm ep} = \frac{J_s^2}{\lambda} = \frac{1}{T} \frac{\pi^2 \varepsilon^2}{3h} \frac{1}{AL}.$ (33)

Multiplying this equation by the volume V=AL and introducing the entropy production $\Sigma=\sigma_{\rm ep}V$ of the considered system, the entropy production is thus

$$\Sigma = \frac{1}{T} \frac{\pi^2 \varepsilon^2}{3h}.$$
 (34)

If the energy transfer can be expressed by an energy packet (or a quasiparticle) with frequency ν , then for the entropy production the following relation holds:

$$\Sigma = \frac{1}{T} \frac{\pi^2}{3} h v^2. \tag{35}$$

The dependence of entropy production on the square of the frequency is remarkable. Nature seems to prefer the scattering of larger energy packets.

4. Examples and Applications

Examples are given below on how the use of quantized thermodynamic conductances can be exploited.

4.1. Entropy Change during a Single Quantum Transfer

Let us consider two subdomains $\boxed{1}$ and $\boxed{2}$ with equilibrium temperatures T_1 and $T_2 < T_1$, respectively, as is shown in Figure 5.

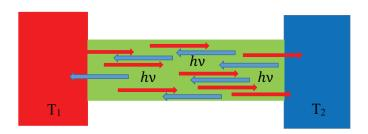


Figure 5. The same energy phonons travel in both directions, but the probability of emission is greater from the hotter domain $\boxed{1}$ with T_1 towards the colder one $\boxed{2}$ with T_2 than vice versa due to the greater population of $h\nu$ quanta.

Between the two subdomains, a spontaneous hv energy transfer is taken into account. If the energy packet is created in subdomain $\boxed{1}$, by which undergoes an entropy production of

$$\Sigma_1 = -\frac{1}{T_1} \frac{\pi^2}{3} h \nu^2. \tag{36}$$

The negative sign is due to the formation of the quantum. The generated wave packet leaves domain $\boxed{1}$, which has an entropy current of

$$I_{S_1} = -\frac{\pi^2 k_{\rm B}}{3} \nu \tag{37}$$

Entropy **2021**, 23, 1350 9 of 12

originated from domain 1. Thus, the total entropy decrease in domain 1 holds

$$\frac{dS_1}{dt} = -\frac{\pi^2 k_B}{3} \nu - \frac{1}{T_1} \frac{\pi^2}{3} h \nu^2.$$
 (38)

The energy packet arrives at domain $\boxed{2}$, which yields an entropy current income of

$$I_{S_2} = \frac{\pi^2 k_{\rm B}}{3} \nu. {39}$$

On the other hand, the energy packet is spread in the volume causing an entropy production

$$\Sigma_2 = \frac{1}{T_2} \frac{\pi^2}{3} h \nu^2 \tag{40}$$

during this dissipation process. Consequently, the total entropy increase in domain $\boxed{2}$ is:

$$\frac{dS_2}{dt} = \frac{\pi^2 k_B}{3} \nu + \frac{1}{T_2} \frac{\pi^2}{3} h \nu^2.$$
 (41)

The total entropy increase in the volume containing $\boxed{1+2}$ is thus:

$$\frac{dS}{dt} = \frac{dS_1}{dt} + \frac{dS_2}{dt} = \left(-\frac{1}{T_1} + \frac{1}{T_2}\right) \frac{\pi^2}{3} h v^2 > 0,\tag{42}$$

satisfying the second law of thermodynamics, as expected, because the condition of $T_2 < T_1$ is assumed, e.g., the quantum is emitted from the warmer subsystem. During the formation of the quantum, the entropy decreases in subdomain $\boxed{1}$ at temperature T_1 . During the absorption, the entropy increases in subdomain $\boxed{2}$ at T_2 . Since $T_1 > T_2$, the net entropy change is positive. If $T_1 = T_2$, e.g., in the thermal equilibrium, no further entropy is produced. The entropy current is independent of the temperature, so the transfer process has no further contribution to the entropy increase. The reversed process, when a quantum is emitted from the cooler subdomain and absorbed in the hotter subdomain, is also statistically possible as enabled by statistical fluctuations. This will yield a negative entropy production for a single quantum; however, on a long time average, the resulting entropy increase will be positive, as the hotter subdomain must emit a higher energy (higher frequency) packet to the cooler one with greater probability, and vice versa. This is, by some means, similar to the thermodynamic limit.

4.2. Spin-Lattice Relaxation

The spin-lattice relaxation is a mechanism in which the parallel component of the nuclear magnetic moment relaxes from a higher energy non-equilibrium state to the thermodynamic equilibrium. In the initial condition, the magnetic moment is antiparallel to the constant magnetic field and its temperature is equal to the temperature of the surrounding thermal bath. During the relaxation process, the energy difference of the Zeeman levels has to be considered

$$\Delta E = \varepsilon = \gamma \hbar B_0, \tag{43}$$

where γ is the gyromagnetic ratio, and B_0 is the external magnetic field. To apply the results obtained above, it is necessary to express the relevant frequency expression, such as the Larmor frequency, which is

$$\omega = \gamma B_0 \text{ or } \nu = \frac{1}{2\pi} \gamma B_0.$$
 (44)

Entropy 2021, 23, 1350 10 of 12

The entropy current of a single spin relaxation process, using the expression in Equation (31), can be formulated as

$$I_S = \frac{\pi^2 k_{\rm B}}{3} \nu = \frac{\pi k_{\rm B} \gamma B_0}{6}.\tag{45}$$

The entropy production during the relaxation process can be obtained by the application of Equation (35), which results in

$$\Sigma = \frac{1}{T} \frac{\pi^2}{3} h v^2 = \frac{1}{T} \frac{1}{12} h \gamma^2 B_0^2. \tag{46}$$

It is worth noting that the obtained quantity is quadratic in both the gyromagnetic ratio and the external magnetic field. This means that manipulation of nuclei with high γ results in higher entropy production. The temperature dependence of 1/T is somewhat expected.

These results may be useful to understand, in general, the spin relaxation, basic thermodynamic relations in spintronics to achieve the minimal loss of spin-waves [34], and in magnetic resonances [35], in the study of magnetic storage systems or quantum computing [36]. Similar considerations can be made for any process with relaxation or interaction with light, e.g., for photoluminescence.

5. An Additional Consequence of the Least Action Principle

Let us turn back to the action principle of heat conduction. We could see that the action (expressed by the temperature applying Equations (19) and (22))

$$\tilde{S}(t) = \int_0^t \frac{1}{2} (T - T_0)^2 \, \mathrm{d}t \tag{47}$$

is the extremum (minimum) of the equalization process, i.e., it is minimal for the realizable motion. As it can be recognized from Equation (29), it pertains to the entropy transfer, thus the transferred entropy should be minimum for the realistic motion. Furthermore, this also means that the transferred energy during time t is also related to the minimal entropy conductance. The factor, Λ_s , appeared in Equation (29) and multiplied by the action in Equation (47) returns a quantity that has the unit of energy. Considering the aforementioned reasoning, the obtained quantity yields

$$\tilde{E} = \Lambda_s \tilde{S}(t) = \frac{\pi^2 k_{\rm B}^2}{3h} \int_0^t \frac{1}{2} (T - T_0)^2 \, \mathrm{d}t,\tag{48}$$

which corresponds to the transferred energy during the process. Finally, we conclude that the above-formulated action principle is equivalent to the minimal entropy transfer of time-dependent (non-stationary) processes. The formulated relations bring us closer to both the understanding of entropy current conductance and, eventually, to the meaning of the Lagrangian formulation of the thermal process.

6. Summary

It is increasingly essential to understand the irreversibility of quantum mechanical and quantized transport processes on a microscopic scale. It is pointed out that both quantized entropy current and entropy production can be introduced and interpreted during the transfer of a single energy quantum. This completes the thermodynamic description of the process, including the validity of the second law of thermodynamics. Integrating into the theoretical framework of the least action principle on thermal propagation, it became apparent that this principle expresses the minimal entropy transfer on a quantum scale. Moreover, we pointed out that the description of the minimum entropy transfer principle is equivalent to the Lagrangian description of thermodynamics on the nanoscale. We believe that this new result is useful in the field of quantum computing, understating how information loss can occur and thus how it can be tackled.

Entropy **2021**, 23, 1350 11 of 12

7. Conclusions

Understanding the dissipation of the microscopic and nanoscale world is currently a major scientific challenge. The quantized entropy conductance introduced is a remarkably important point for clarifying the dissipation of heat transport on the quantum scale. Our result shows that the entropy change during a single phonon transfer is proportional to the square of the quasi-particle frequency. Based on these results, we aim to establish a relationship between quantum decoherence and thermodynamic background in the future. We believe our work could aid further studies understanding the microscopic world and might find applications in the field of quantum computing and/or spintronics.

Author Contributions: The authors contributed equally to this work. All authors have read and agreed to the published version of the manuscript.

Funding: This research was supported by the NKFIH Grant nos. K119442 and 2017-1.2.1-NKP-2017-00001. The research has also been supported by the NKFIH Fund (TKP2020 IES, grant no. BME-IE-NAT) based on the charter of bolster issued by the NKFIH Office under the auspices of the Ministry for Innovation and Technology.

Acknowledgments: We acknowledge the support of the NKFIH Grant nos. K119442 and 2017-1.2.1-NKP-2017-00001. The research has also been supported by the NKFIH Fund (TKP2020 IES, grant no. BME-IE-NAT) based on the charter of bolster issued by the NKFIH Office under the auspices of the Ministry for Innovation and Technology.

Conflicts of Interest: The authors declare no conflict of interest.

References

- 1. van Wees, B.J.; van Houten, H.; Beenakker, C.W.J.; Williamson, J.G.; Kouwenhoven, L.P.; van der Marel, D.; Foxon, C.T. Quantized conductance of point contacts in a two-dimensional electron gas. *Phys. Rev. Lett.* **1988**, *60*, 848–850. [CrossRef]
- 2. Schwab, K.; Henriksen, E.A.; Worlock, J.M.; Roukes, M.L. Measurement of the quantum of thermal conductance. *Nature* **2000**, *404*, 974–977. [CrossRef] [PubMed]
- 3. Schwab, K.; Arlett, J.L.; Worlock, J.M.; Roukes, M.L. Thermal conductance through discrete quantum channels. *Physica E* **2001**, *9*, 60–68. [CrossRef]
- 4. Schwab, K. Information on heat. Nature 2006, 444, 161–162. [CrossRef] [PubMed]
- 5. von Klitzing, K.; Dorda, G.; Pepper, M. New method for high-accuracy determination of the fine-structure constant based on quantized hall resistance. *Phys. Rev. Lett.* **1980**, 45, 494–497. [CrossRef]
- 6. Tsui, D.C.; Stormer, H.L.; Gossard, A.C. Two-dimensional magnetotransport in the extreme quantum limit. *Phys. Rev. Lett.* **1982**, 48, 1559–1562. [CrossRef]
- 7. Laughlin, R.B. Anomalous quantum Hall effect: An incompressible quantum fluid with fractionally charged excitations. *Phys. Rev. Lett.* **1983**, *50*, 1395–1398. [CrossRef]
- 8. Gulácsi, B.; Dóra, B. Quantum spin Hall insulator interacting with quantum light: Inhomogeneous Dicke model. *Phys. Stat. Sol. B* **2016**, 253, 2468–2472. [CrossRef]
- 9. Dóra, B.; Simon, F. Unusual spin dynamics in topological insulators. Sci. Rep. 2015, 5, 14844. [CrossRef]
- 10. Dóra, B.; Halbritter, A. Temperature-dependent conductance of deformable molecular devices. *Phys.Rev. B* **2009**, *80*, 155402. [CrossRef]
- 11. Geresdi, A.; Halbritter, A.; Gyenis, A.; Makk, P.; Mihály, G. From stochastic single atomic switch to nanoscale resistive memory device. *Nanoscale* **2011**, *3*, 1504–1507. [CrossRef]
- 12. Geresdi, A.; Csontos, M.; Gubicza, Á.; Halbritter, A.; Mihály, G. A fast operation of nanometer-scale metallic memristors: Highly transparent conductance channels in Ag₂S devices. *Nanoscale* **2014**, *6*, 2613–2617. [CrossRef]
- 13. Landauer, R. Spatial variation of currents and fields due to localized scatterers in metallic conduction. *IBM J. Res. Dev.* **1957**, 1, 223–231. [CrossRef]
- 14. Landauer, R. Can a length of perfect conductor have a resistance? *Phys. Lett. A* 1981, 85, 91–93. [CrossRef]
- 15. Landauer, R. Conductance determined by transmission: Probes and quantised constriction resistance. *J. Phys. Cond. Matter* **1989**, 1, 8099–8110. [CrossRef]
- 16. Nawrocki, W. Electrical and thermal conductance quantization in nanostructure. J. Physics Conf. Ser. 2008, 129, 012023. [CrossRef]
- 17. Pendry, J.B. Quantum limits to the flow of information and entropy. J. Phys. A Math. Gen. 1983, 16, 2161–2171. [CrossRef]
- 18. Rego, L.G.C.; Kirczenow, G. Quantized thermal conductance of dielectric quantum wires. *Phys. Rev. Lett.* **1998**, *81*, 232–235. [CrossRef]
- 19. Angelescu, D.E.; Cross, M.C.; Roukes, M.L. Heat transport in mesoscopic systems. *Superlatt. Microstruct.* **1998**, 23, 673–689. [CrossRef]

Entropy **2021**, 23, 1350

20. Nishiguchi, N.; Ando, Y.; Wybourne, M.N. Acoustic phonon modes of rectangular quantum wires. *J. Phys. Cond. Matter* **1997**, 9, 5751–5764. [CrossRef]

- 21. Blencowe, M.P. Quantum energy flow in mesoscopic dielectric structures. Phys. Rev. B 1999, 59, 4992–4998. [CrossRef]
- 22. Blencowe, M.P. Quantum electromechanical systems. Phys. Rep. 2004, 395, 159-222. [CrossRef]
- 23. Li, W.-X.; Chen, K.-Q.; Duan, W.; Du, J.; Gu, B.-L. Phonon transport and thermal conductivity in dielectric quantum wire. *J. Phys. D Appl. Phys.* **2003**, *36*, 3027–3033. [CrossRef]
- 24. Sólyom, J. Fundamentals of the Physics of Solids Vol. II: Electronic Properties; Springer: Berlin/Heidelberg, Germany, 2009.
- 25. Márkus, F.; Gambár, K. A variational principle in thermodynamics. J. Non-Equilib. Thermodyn. 1991, 16, 27–31. [CrossRef]
- Gambár, K.; Márkus, F. Hamilton–Lagrange formalism of nonequilibrium thermodynamics. Phys. Rev. E 1994, 50, 1227–1231.
 [CrossRef]
- 27. Gambár, K.; Lendvay, M.; Lovassy, R.; Bugyjás, J. Application of potentials in the description of transport processes. *Acta Polytechn. Hung.* **2016**, *13*, 173–184.
- 28. Szegleti, A.; Márkus, F. Dissipation in Lagrangian Formalism. Entropy 2020, 22, 930. [CrossRef]
- 29. Márkus, F.; Gambár, K. Temperature and entropy production operator in Fourier heat conduction. *Phys. Rev. E* **1995**, 52, 623–626. [CrossRef]
- 30. Vázquez, F.; Márkus, F.; Gambár, K. Quantized heat transport in small systems: A phenomenological approach. *Phys. Rev. E* **2009**, 79, 031113. [CrossRef]
- 31. de Groot, S.R.; Mazur, P. Non-Equilibrium Thermodynamics; North-Holland: Amsterdam, The Netherlands, 1962.
- 32. Lebon, G.; Jou, D.; Casas-Vázquez, J. Understanding Non-Equilibrium Thermodynamics; Springer: Berlin/Heidelberg, Germany, 2008.
- 33. Sieniutycz, S. Conservation Laws in Variational Thermo-Hydrodynamics; Springer: Dordrecht, The Netherlands, 1994.
- 34. Qin, H.; Holländer, R.B.; Flajšman, L.; Hermann, F.; Dreyer, R.; Woltersdorf, G.; van Dijken, S. Nanoscale magnonic Fabry-Pérot resonator for low-loss spin-wave manipulation. *Nat. Commun.* **2021**, 12, 2293–2302. [CrossRef]
- 35. Csősz, G.; Dóra, B.; Simon, F. Entropy in spin relaxation, spintronics, and magnetic resonance. *Phys. Stat. Sol. B* **2020**, 257, 2000301. [CrossRef]
- 36. Palma, G.M.; Suominen, K.-A.; Ekert, A.K. Quantum Computers and Dissipation. Proc. R. Soc. A 1996, 452, 567–584.